

Equipment for the Foodservice Industry value + quality + service

## Cube Ice Machine 68 Lb

Model No:

**IM-68** 



IM-68



## Features:

- Corrosion resistant exterior
- Door allows easy access to ice in the bin
- Durable core micro-computer control system for quick and easy operation
- A special built-in spray type evaporator, increases the transparency and hardness of the ice
- Special injection tank, simple and clean, nice heat preservation performance, effectively keeps ice more hard
- Unique ice type gives a refreshing, crisp and clean tasting full cube sized ice

 Easy to adjust the thickness of the ice depending on your requirements

## Warranty:

 One year parts and labour. For full warranty details visit https://www.efifoodequip.com/ warranty-info.php



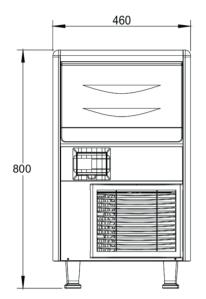


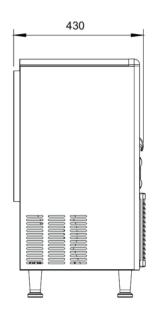


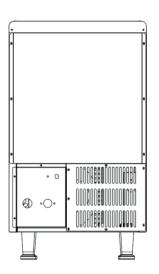




Specifications







| Model | Refrigerant | Dimension<br>(mm)<br>(inch) |      |      | Condenser<br>Unit | Voltage<br>(V/Hz) | Power<br>(W) | Bin<br>Capacity<br>(kg) | Output<br>LB/24hr<br>(kg) | Net Weight<br>(kg)<br>(lb) |
|-------|-------------|-----------------------------|------|------|-------------------|-------------------|--------------|-------------------------|---------------------------|----------------------------|
|       |             | W                           | D    | Н    |                   |                   |              | (lb)                    | (lb)                      | (10)                       |
| IM-68 | R404a -     | 460                         | 430  | 800  | - Air             | 110/60            | 270          | 10                      | 31                        | 34                         |
|       |             | 18.1                        | 16.9 | 31.5 |                   |                   |              | 22                      | 68                        | 75                         |

Specifications subject to change without notice.

